

Foretravel, inc.

Unihome U-280 Series 102" Wide

MOTORHOMES OF DISTINCTION 102" Wide

Theme U-280

STANDARD EQUIPMENT

8 bag 100% air ride suspension 148 gallon fuel tank

148 gatton fuel tank
160 amp alternator
160 amp battery isolator
2" square hitch receiver
275/80R 22.5 PXZA Michelin ® tires

Air disc brakes front and rear Air hose for tire service Allison MT 647 transmission Clock in dash

Cummins C8.3-300 h.p.

Cruise control

Dry air cleaner Dual electric wipers & washers Engine batteries - 1600 CCA Gel Cell

Engine compartment light Engine coolant heater - 110v Foretravel chassis 28,000 GVWR

Full instrumentation
Halogen headlights
Heavy duty radiator, bolted construction
Heavy steel bumpers with decorative fascia
One piece Alcoa® aluminum wheels

Padded automotive-type dash with swing-up top for easy service Padded sun visors

Power steering Racor® fuel filter

Radiator water recovery system

Remote Start Panel

Transmission oil cooler

Safety

Back-up lights

Docking lights

Emergency exit side windows Emergency flashers Entry door hand rail both sides

Fire extinguisher

Halogen fog lights
Large outside remote mirrors with
wide angle vision, heated

LP gas leak detector
Park lights
Polarity meter at hook-up area
Rear Monitor

Retractable seat belts
Self-canceling directional signal lights
with volume control

Smoke detector

Steel cage with aluminum roof frame Tinted safety glass Warning triangle reflector kit

1 1/2" block Styrofoam® insulation 20" Stereo TV in living area 36 x 76 Twin beds - SB 4 burner cooktop with gas oven 40 channel CB radio

6-way electric pilot and co-pilot seat base

60 - 80 queen-size bed - SBI All wood drawers on full extension

ball bearing glides
AM/FM/cassette stereo in bedroom

Automatic closet lights
Built-in 13" color TV & VCR in bedroom

Built-in vacuum cleaner

Carpeted overhead cabinets Cedar lined wardrobe closet

Corian® countertops in kitchen & bath

Corian® table w/chairs

on 4000 SAI & SBID & WTBI

Corian® lavatory bowl Curtains and sheers

Deadbolt lock

Decorative ceiling light on 4000 Series

Decorative ceiling light on 4000 Series
Deluxe carpet & pad
Digital alarm clock in bedroom
Dometic® AES ref/freezer (SBI)
Dometic® AES ref/freezer/ice maker
(SAI, WTBI & SBID)
Electronic AM/FM/cassette

with seek

Exterior cable TV hookup

Eye level microwave/convection oven Fiberglass underskin

Floor level night lights
Fluorescent lighting throughout

Full screen door
Generator switch in bedroom & cockpit
Ice maker (SBI only)
Large bath/shower & tub combination

or shower

Laundry storage area on SAI model

Lavatory drawer

Lighted vanity with mirror

Motor-aid water heater with electronic ignition One piece fiberglass roof and sidewalls

Porch & entry lights with touch switch Power ceiling vent in bath area

Real wood paneling
Recessed double stainless steel sink

with covers

Recliner & swivel chair Reclining pilot & co-pilot seats

Slide-out pantry (except 4000 SAI & WTBI)
Slide-out console table

Slide-out shelf under kitchen sink

Sofa bed

Thermostatically controlled fresh air ventilator Two-point compartment door latches Trash compactor except on 3600 SBID

& WTBI models
TV antenna with booster
Wall mount clock

Wardrobe dressing mirrors Washer/dryer plumbing on 4000 Series Water pump switch in bath & kitchen

Water purifier

Electrical

110 volt automatic changeover

110 voltmeter & polarity meter

75 Amp. shoreline
6.3 K.W. generator/L.P. fuel
75 Amp. converter-charger
Coach Battery (1) Gel Cell 408 reserve minutes
Master battery disconnect switch

Trailer wiring

Heating/Cooling

17,250 BTU auto/AC

35,000 BTU auto heat/def. (2)-13,500 BTU roof AC with heat strips

and wall thermostats
(2)-Ducted furnaces with electronic ignition
(16,000 and 35,000 BTU)

Convenience

110 gal. gray water capacity
54 gal. black water capacity
102 gallon fresh water capacity
2 gallon pre-charged water accumulator tank
77" interior height

12v air compressor

270 lb. LPG tank

Antenna warning

Automatic air step
Computer screen systems monitor
Computerized air leveling system
Convenient utility station: Hot and cold

water, soap dispenser, paper towel holder, easy hookup and dump

Door bell
Dual Hadley® air horns
Exterior 110v outlet

Glove box

Large bus type belly storage

Large interior storage Map lights for pilot & co-pilot

Pilot & co-pilot ducted fan system

Remote searchlight

Roof mounted rack and ladder

Storage compartment lights

Telephone jack

LINTHOME U-280

CIVILIONIE C-200				
MODEL	WHEEL	22702		
NO*	BASE	PRICE		
GRANDVILLA 3600 4000	228"	\$267,000.00 \$290,000.00		

*Model number denotes approx. length

Grand Villa

فسواليس

U-280 SERIES CHASSIS SPECIFICATIONS

Grand Villa Series 3600 4000 Gross Vehicle 28000 28000 Weight Rating **Gross Combined Vehicle** 30000 30000 Weight Rating Wheel Base 228" 276" Standard Engine Cummins Cummins C 8.3 C 8.3 300 H.P. 300 H.P. Transmission Allison Allison MT 647 MT 647 Rear Axle Ratio 3.58 3.58

Brakes

Tires

Wheels

Four Wheel Air Operated Disc

275/80 R22.5 XZA Pilot Radial Michelin

22.5X8.25 Alcoa® Polished Aluminum 10 Stud, 11.25 BC

POWER TRAIN ARRANGEMENT

VEHICLE RATINGS

Front axle GAWR -10,000 Rear axle GAWR -19,000 Total GVWR -28,000 Total GCWR -30,000

AIR CLEANER

Donaldson - 1475 CFM @ 10" H2O

AXLES

Rockwell FF941 Easy Steer® Hub rating - 12,000

Rockwell RS21 145 Hub rating - 21,000 Ratio - 3.58:1 Hypoid-Generoid ® gearing Extended Life ® pinion seals

Parking and Emergency: Spring brake on rear axle Chambers - 30 cu in

Service:

Air operated; Dual system DuraMaster® air disc brakes Paymaster® Automatic slack adjusters Air dryer - Bendix AD-4 Rear chambers- 24 cu in Front chambers - 20 cu in

CHASSIS EQUIPMENT

148 gallon fuel tank in front bay Wheel nut wrench and wheel jack Rotary freon compressor

COOLANT SYSTEM

Radiator core - brass and copper, tube and fin Bolted construction Thermostat Controlled Hydrostatic Fan Charged air cooler Rear side mount low profile radiator

ELECTRICAL SYSTEM

Alternator - 160 amp Lighting - 12v Starting - 12v Batteries - 1600 CCA Gel Cell

ENGINE DATA

Cummins C8.3-300 Type - Turbo charged 4 cycle Horsepower - 300 Displacement - 510 cu in Torque - 820 ft lbs @ 1300 RPM Bendix air cruise control Continuous engine monitoring: Transmission temperature, water

temperature, oil pressure

Low carbon steel Welded unibody

INSTRUMENTATION

Speedometer, trip odometer, tachometer with hour meter, oil pressure, fuel level, transmission temperature, engine coolant temperature, dual air

pressure, voltmeter, turn signal indicators, high beam indicator, parking brake light, low air pressure warning light, blade type automotive fuses, clock

PAINT

Black Chassis Coat

PROPELLER SHAFT

Dana Spicer 1710 Dynamically balanced

STEERING SYSTEM

Integral hydraulic power gear Vickers V-10 direct drive pump

Trailing arm 100% air ride suspension

TRANSMISSION

Detroit Diesel Allison MT 647 Ratios: 4th

-1.00:1 3rd -1.39:1 2nd -2.09:1

-3.58:1

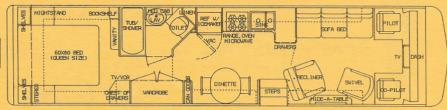
Rev -5.67:1

TIRES

275/80R 22.5 XZA Michelin®

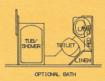
FLOOR PLANS

3600 U280W SBID 102"

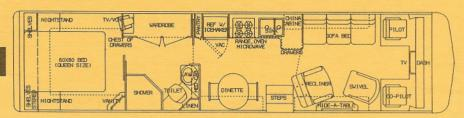


*Twin beds available

3600 U280W WTBI 102"



3600 U280W SBI 102"





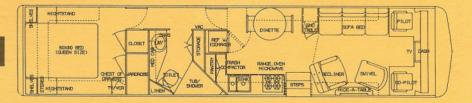
*Twin beds available

4000 U280W SBI 102"

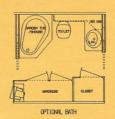


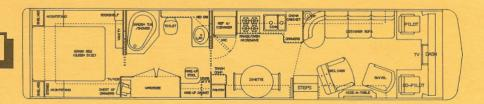
*Twin beds available

4000 U280W SAI 102"



4000 U280W WTBI 102"





BASIC FLOOR PLANS:

SB - SIDE BATH, TWIN BEDS SBI - SIDE BATH, ISLAND BED SAI - SIDE AISLE, ISLAND BED

SBID - SIDE BATH, ISLAND BED, DINETTE WTBI - WALK THRU BATH, ISLAND BED



Grand Villa uniheme u280

OPTIONS

	1500 watt inverter system (includes extra battery)	\$2750.00
	Slide out 10 kw diesel generator	
	Audit 1150 Climatic Screen	
Awning Package I	\$1665.00	
willing Fackage i		40240
	Window awnings covering four windows	
	Patio awning Two matching chairs	
	Two matering chairs	\$110.0
Awning Package I		
	Window awnings covering five windows	
	Patio awning	
	Two matching chairs	\$110.0
Awning Package l	II\$2044.00	
	Window awnings covering six windows	\$1236.0
	Patio awning	
	Two matching chairs	
Convenience Paci	kage\$2316.00	
convenience i aci	LP connection for Bar-B-Que	\$04.0
	100 lb. slide out freezer	
	Solar battery charger	
	Modular storage cabinet	
n 1 wet 1 w		
Deluxe Kitchen P	ackage\$520.00	¢1 (0 0
	Gourmet Spray® faucet	
	Instant hot water dispenser Blender	
	Biefidel	\$250.0
Luxury Package	\$1276.00	
	Parquet flooring (kitchen only)	\$1032.0
	Sealand china toilet with sprayer	
	Leaded beveled glass insert for china cabinet door (SAI, WTB)	
	Personalized entrance door lighted assist handle	
	Cellular antenna	\$100.0
Sound Option	\$975.00	
	Compact Disc Player/Changer	\$975.0
Washer / Dryer P	ackage (4000 only)\$2070.00	
waster, bryerr	Washer / Dryer	\$2000.0
	Washer / Dryer	\$250.0
175 A 170 1 3 F		
video Travel Map	Option\$2995.00	42007.0
	Blaupunkt Travel Pilot Scrolling Travel Map with one CD Map	\$2995.0
	1 1 1000	
Hot Water Heat (I	Exchange) Option\$4995.00	